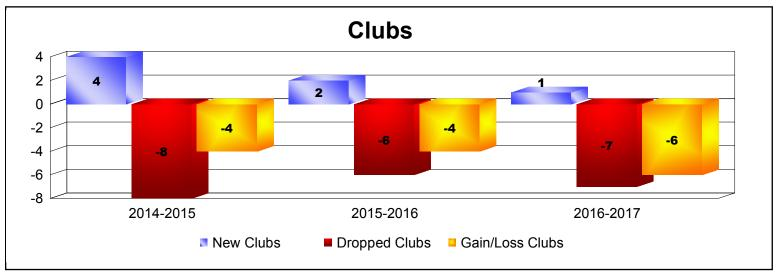
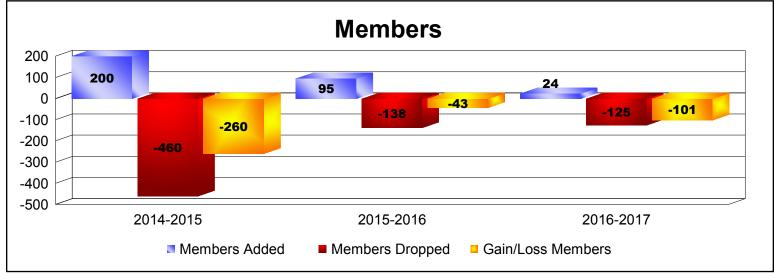
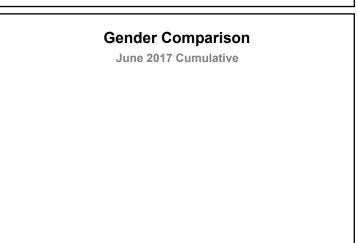
**Disbanded Districts**As of June 2017 Cumulative

Year	New Clubs	Dropped Clubs	Gain/ Loss Clubs	New Members	Charter Members	Reinstate Members	Transfer Members	Total Member Added	Total Members Dropped	Gain/ Loss Members
2014-2015	4	-8	-4	49	139	11	1	200	-460	-260
2015-2016	2	-6	-4	18	74	3	0	95	-138	-43
2016-2017	1	-7	-6	4	20	0	0	24	-125	-101
Average	2	-7	-5	24	78	5	0	106	-241	-135









MBR0065 Page 1 of 1 10/3/2019 3:08:58PM